
The Comprehensive Guide to Somali Cat Training, Care, Feeding, and Housing

The Somali cat is a beautiful and affectionate breed that makes a wonderful pet. With their long, flowing tails and distinctive ticking, Somalis are sure to turn heads wherever they go. But before you bring a Somali cat home, it's important to do your research and learn about their unique needs.

This guide will provide you with everything you need to know about Somali cat training, care, feeding, and housing, so you can give your new furry friend the best possible life.

Somali cats are intelligent and trainable, but they can also be independent and stubborn. The key to training a Somali cat is to be patient and consistent. Start by training your cat in a quiet environment, and use positive reinforcement such as treats or praise to reward good behavior.



SOMALI CAT: The Comprehensive Guide on Somali Cat Training, Care, Feeding, Housing, As Pet and Lots

More by Scott Birrell

★ ★ ★ ★ ★ 4.6 out of 5 : English Language File size : 1478 KB Text-to-Speech : Enabled Enhanced typesetting: Enabled Word Wise : Enabled Print length : 11 pages Lending : Enabled Screen Reader : Supported Here are some basic commands that you can teach your Somali cat:

- Sit: Hold a treat in front of your cat's nose and move it backwards over their head. As your cat follows the treat, their bottom will naturally lower into a sitting position. Say "sit" as your cat sits down, and give them the treat.
- Stay: Once your cat has mastered the "sit" command, you can teach them to "stay." To do this, say "stay" and hold your hand out in front of your cat's face. Slowly step back while keeping your hand out, and say "stay" again. If your cat stays in the sit position, give them a treat.
- Come: To teach your cat to "come," start by calling their name and saying "come" in a cheerful voice. If your cat comes to you, give them a treat. You can also use a clicker to mark the desired behavior.
- Go to your bed: To teach your cat to "go to your bed," place a treat on their bed and say "go to your bed." If your cat goes to the bed, give them the treat. You can also use a clicker to mark the desired behavior.

Somali cats are generally healthy and easy to care for. However, like all cats, they require regular veterinary care, including vaccinations, deworming, and flea and tick prevention.

Here are some tips for keeping your Somali cat healthy:

 Brush your cat's fur regularly. Somali cats have long, flowing fur that requires regular brushing to prevent mats and tangles. Brush your cat's fur at least twice a week, and more often during shedding season.

- Trim your cat's nails. Somali cats' nails can grow long and sharp, which can cause discomfort and injury. Trim your cat's nails every few weeks, or as needed.
- Clean your cat's ears. Somali cats' ears should be cleaned regularly to prevent infection. Use a cotton ball dampened with a pet-safe ear cleaner to gently clean your cat's ears.
- Provide your cat with a healthy diet. Somali cats should be fed a high-quality diet that is specifically formulated for their needs. Talk to your veterinarian about the best diet for your cat.
- Provide your cat with plenty of exercise. Somali cats are active and playful, and they need plenty of exercise to stay healthy and happy.Provide your cat with a variety of toys to play with, and make sure they have access to a safe outdoor space where they can run and climb.

Somali cats should be fed a high-quality diet that is specifically formulated for their needs. Dry food is a good option for Somali cats, as it is easy to digest and helps to keep their teeth clean. You can also feed your cat wet food, but be sure to choose a high-quality brand that is free of artificial ingredients and fillers.

The amount of food you feed your cat will depend on their age, weight, and activity level. A good rule of thumb is to feed your cat 1/2 to 1 cup of food per day, divided into two meals. Adjust the amount of food you feed your cat as needed to maintain a healthy weight.

Somali cats are indoor-outdoor cats, and they need access to both a safe indoor environment and a safe outdoor space where they can run and climb.

Here are some tips for providing your Somali cat with a safe and comfortable home:

- Provide your cat with a variety of toys to play with. Somali cats are active and playful, and they need plenty of toys to keep them entertained. Provide your cat with a variety of toys, such as catnip mice, scratching posts, and interactive toys.
- Create a safe outdoor space for your cat. If you live in a safe area, you can allow your Somali cat to go outside unsupervised. However, it is important to create a safe outdoor space for your cat, such as a fenced-in yard or a catio.
- Provide your cat with a comfortable bed. Somali cats love to sleep in warm, comfortable places. Provide your cat with a variety of beds to choose from, such as a heated cat bed, a cat bed with a blanket, or a cat bed with a canopy.

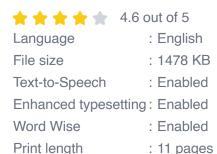
Somali cats are beautiful, affectionate, and playful companions. With their long, flowing tails and distinctive ticking, Somalis are sure to turn heads wherever they go. But before you bring a Somali cat home, it's important to do your research and learn about their unique needs.

This guide has provided you with everything you need to know about Somali cat training, care, feeding, and housing. With the right care, Somali cats can live long, healthy, and happy lives.



SOMALI CAT: The Comprehensive Guide on Somali Cat Training, Care, Feeding, Housing, As Pet and Lots

More by Scott Birrell




Lending : Enabled Screen Reader : Supported





Rape Blossoms and White Sky: A Floral Symphony of Resilience and Healing

A Kaleidoscope of Colors and Emotions "Rape Blossoms and White Sky" is a literary tapestry woven with the threads of nature, memory, and the...



Single Dad Slow Burn Romance: Eagle Tactical

By Kara Kendrick In the heart-stopping world of Eagle Tactical, widowed father Captain Jack "Reaper" Hayes faces...